


Registered Third-country nationals or stateless persons

Data by Gender

2023

Male		Female		Total		
	10.214	72,52%	3.871¦	27,48%	14.085	100,00%



*Statistics for 1/1/2023 - 31/12/2023

Editing - Processing:

Source:

Sub-System FIRST RECEPTION (POL) + Unified First Reception and Asylum Information System

- (i). It should be noted that in the processing, analysis and recording of the data (of all diagrams) the movements to the mainland have not been taken into account.
- (ii). The defragmentation and generally the processing concerns a file extracted from the Unified First Reception and Asylum Information System on 14/02/2024.

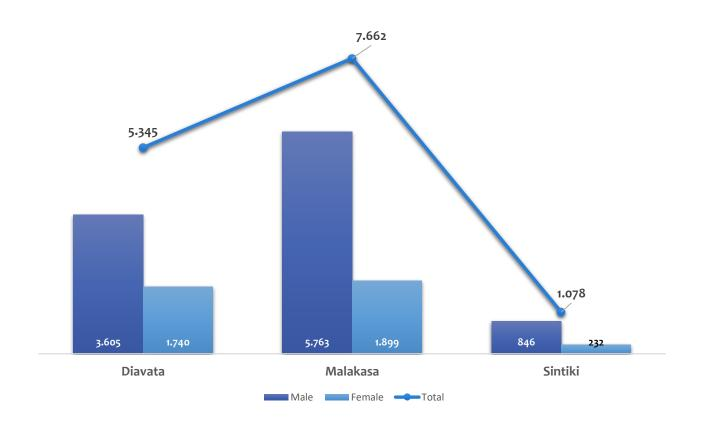


Registered Third-country nationals or stateless persons

Data per Place of Registration

2023

Place of Registration	Male	Female	То	tal
Diavata	3.605	1.740	5.345	37,95%
Malakasa	5.763	1.899	7.662	54,40%
Sintiki	846	232	1.078	7,65%
Total	10.214	3.871	14.085	



*Statistics for 1/1/2023 - 31/12/2023



Registered Third-country nationals or stateless persons

Data per Place of Registration

2023

Editing - Processing:

LEKKAKOS Thomas_Statistical Representative_RICs & MPRICs Directorate / Reception and Identification Service GKEKA Antonia_Dep. Statistical Representative_Support Directorate / Reception and Identification Service

Source:

Sub-System FIRST RECEPTION (POL) + Unified First Reception and Asylum Information System

- (i). It should be noted that in the processing, analysis and recording of the data (of all diagrams) the movements to the mainland have not been taken into account.
- (ii). The defragmentation and generally the processing concerns a file extracted from the Unified First Reception and Asylum Information System on 14/02/2024.

Registered Third-country nationals or stateless persons

Data per Month

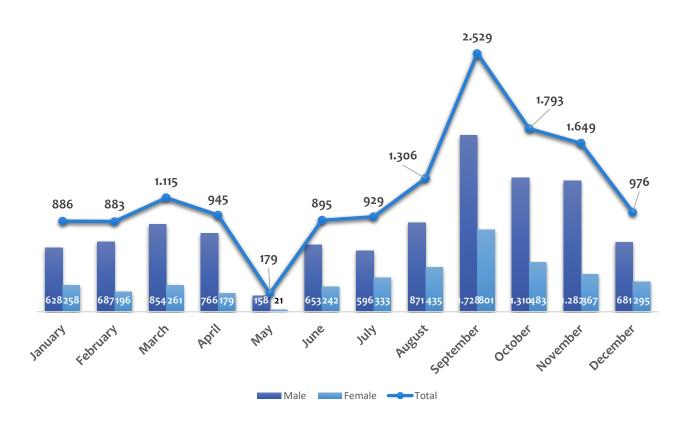
Month	Male	Female	То	tal
January	628	258 	886	6,29%
February	687	196	883	6,27%
March	8 ₅₄	261	1.115	7,92%
April	766	179	945	6,71%
May	158	21	179	1,27%
June	653	242	895	6,35%
July	596	333	929	6,60%
August	871	435	1.306	9,27%
September	1.728	801	2.529	17,96%
October	1.310	483	1.793	12,73%
November	1.282	367	1.649	11,71%
December	681	295	976	6,93%
Total	10.214	3.871	14.085	



Registered Third-country nationals or stateless persons

Data per Month

2023



*Statistics for 1/1/2023 - 31/12/2023



Registered Third-country nationals or stateless persons

Data per Month

2023

Editing - Processing:

LEKKAKOS Thomas_Statistical Representative_RICs & MPRICs Directorate / Reception and Identification Service GKEKA Antonia_Dep. Statistical Representative_Support Directorate / Reception and Identification Service

Source:

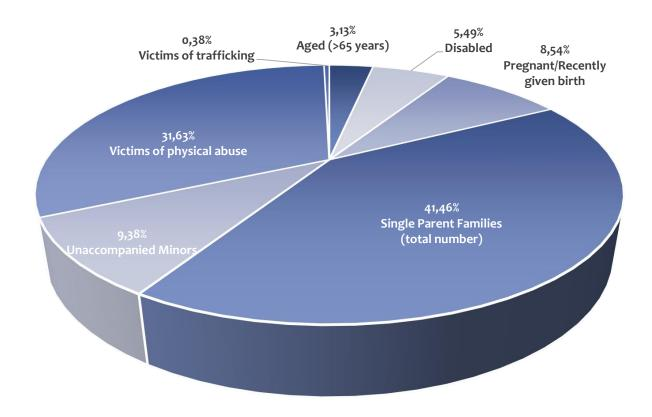
Sub-System FIRST RECEPTION (POL) + Unified First Reception and Asylum Information System

- (i). It should be noted that in the processing, analysis and recording of the data (of all diagrams) the movements to the mainland have not been taken into account.
- (ii). The defragmentation and generally the processing concerns a file extracted from the Unified First Reception and Asylum Information System on 14/02/2024.

Registered Third-country nationals or stateless persons

Data per Category of Vulnerability

Category of Vulnerability	Number of persons	
Aged (>65 years)	41	3,13%
Disabled	72	5,49%
Pregnant/Recently given birth	112	8,54%
Single Parent Families (total number)	544	41,46%
Unaccompanied Minors	123	9,38%
Victims of physical abuse	415	31,63%
Victims of trafficking	5	0,38%
Total	1.312	





Registered Third-country nationals or stateless persons

Data per Category of Vulnerability



Registered Third-country nationals or stateless persons

Data per Category of Vulnerability

2023

Editing - Processing:

LEKKAKOS Thomas_Statistical Representative_RICs & MPRICs Directorate / Reception and Identification Service GKEKA Antonia Dep. Statistical Representative Support Directorate / Reception and Identification Service

Source:

Sub-System FIRST RECEPTION (POL) + Unified First Reception and Asylum Information System

- (i). It should be noted that in the processing, analysis and recording of the data (of all diagrams) the movements to the mainland have not been taken into account.
- (ii). The defragmentation and generally the processing concerns a file extracted from the Unified First Reception and Asylum Information System on 14/02/2024.

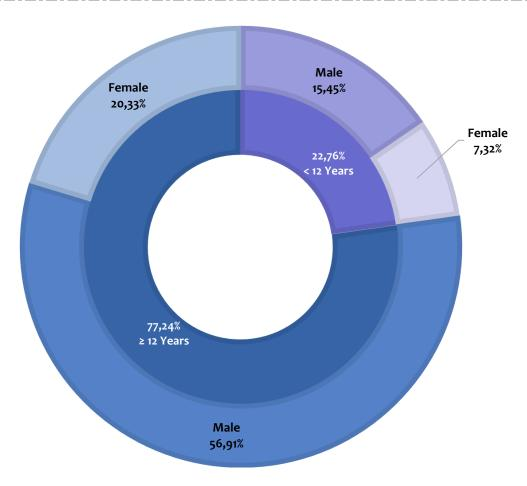


Registered Third-country nationals or stateless persons

Unaccompanied Minors

2023

Age	Gender	Number o	of persons
< 12 Years	 Male	19	15,45%
< 12 Years	Female	9	7,32%
≥ 12 Years	Male	70	56,91%
≥ 12 Years	Female	25	20,33%
Total		123	<u> </u>



*Statistics for 1/1/2023 - 31/12/2023



Registered Third-country nationals or stateless persons

Unaccompanied Minors

2023

Editing - Processing:

LEKKAKOS Thomas_Statistical Representative_RICs & MPRICs Directorate / Reception and Identification Service GKEKA Antonia Dep. Statistical Representative Support Directorate / Reception and Identification Service

Source:

Sub-System FIRST RECEPTION (POL) + Unified First Reception and Asylum Information System

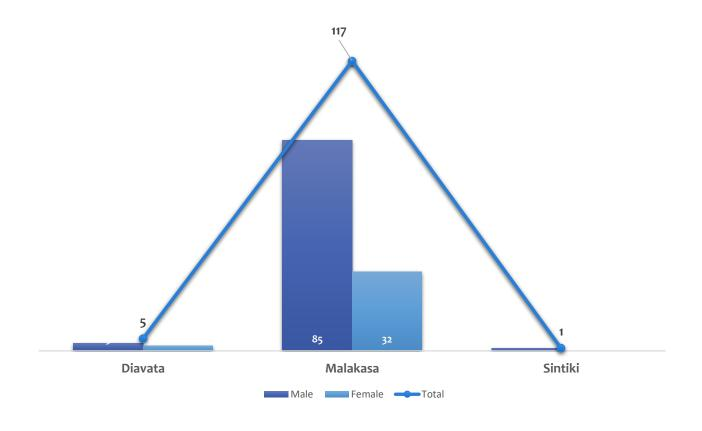
- (i) The statistical data concerning unaccompanied minors are provided with every reservation as this is a dynamic phenomenon. It depends on the data or/and characterizations recorded by the respective graded operators in the FIRST RECEPTION Sub-System (POL) and the UNIFIED FIRST RECEPTION AND ASYLUM INFORMATION SYSTEM and of course on the possible orders of the competent Prosecution Authorities regarding the assignment or non-assignment/care of minors.
- (ii) It should be noted that in the processing, analysis and recording of the data (of all diagrams) the movements to the mainland have not been taken into account.
- (iii) The defragmentation and generally the processing concerns a file extracted from the Unified First Reception and Asylum Information System on 14/02/2024.



Registered Third-country nationals or stateless persons

Unaccompanied Minors per Place of Registration

Place of Registration	Male	Female	То	tal
Diavata	3	2	5	4,07%
Malakasa	85	32	117	95,12%
Sintiki	1		1	0,81%
Total	89	34	123	



*Statistics for 1/1/2023 - 31/12/2023



Registered Third-country nationals or stateless persons

Unaccompanied Minors per Place of Registration

2023

Editing - Processing:

LEKKAKOS Thomas_Statistical Representative_RICs & MPRICs Directorate / Reception and Identification Service GKEKA Antonia Dep. Statistical Representative Support Directorate / Reception and Identification Service

Source:

Sub-System FIRST RECEPTION (POL) + Unified First Reception and Asylum Information System

- (i) The statistical data concerning unaccompanied minors are provided with every reservation as this is a dynamic phenomenon. It depends on the data or/and characterizations recorded by the respective graded operators in the FIRST RECEPTION Sub-System (POL) and the UNIFIED FIRST RECEPTION AND ASYLUM INFORMATION SYSTEM and of course on the possible orders of the competent Prosecution Authorities regarding the assignment or non-assignment/care of minors.
- (ii) It should be noted that in the processing, analysis and recording of the data (of all diagrams) the movements to the mainland have not been taken into account.
- (iii) The defragmentation and generally the processing concerns a file extracted from the Unified First Reception and Asylum Information System on 14/02/2024.

Registered Third-country nationals or stateless persons

Data by Age Group

Age Group	Male	Female	То	tal
0 - 17	1.584	1.180	2.764	19,62%
18 - 25	4.078	925	5.003	35,52%
26 - 33	2.510	909	3.419	24,27%
34 - 40	1.176	433	1.609	11,42%
41 - 60	822	360	1.182	8,39%
60+	44	64	108	0,77%
Total	10.214	3.871	14.085	





Registered Third-country nationals or stateless persons

Data by Age Group



Registered Third-country nationals or stateless persons

Data by Age Group

2023

Editing - Processing:

LEKKAKOS Thomas_Statistical Representative_RICs & MPRICs Directorate / Reception and Identification Service GKEKA Antonia_Dep. Statistical Representative_Support Directorate / Reception and Identification Service

Source:

Sub-System FIRST RECEPTION (POL) + Unified First Reception and Asylum Information System

- (i). It should be noted that in the processing, analysis and recording of the data (of all diagrams) the movements to the mainland have not been taken into account.
- (ii). The defragmentation and generally the processing concerns a file extracted from the Unified First Reception and Asylum Information System on 14/02/2024.



Registered Third-country nationals or stateless persons

Data per Nationality

Continent	Country	Number of pe	ersons
 Asia	lraq	4.744	33,68%
Asia	Syria	2.340	16,61%
Asia	Afghanistan	1.399	9,93%
Asia	Pakistan		7,01%
Africa	Egypt	924	6,56%
Asia	India	626	4,44%
 Asia 	Nepal	491	3,49%
Asia	State of Palestine	416	2,95%
Asia	Turkey	370	2,63%
Europe	Georgia	313	2,22%
Asia	Iran	284	2,02%
 Asia	Bangladesh	184	1,31%
 Africa	Democratic Republic of the Congo	159	1,13%
Africa	Cameroon	89	0,63%
Europe	 Albania	86	0,61%
N. America	Cuba	63	0,45%
Asia	Yemen	55	0,39%
Africa	 Eritrea	48	0,34%
Africa	Somalia	45	0,32%
Africa	Sierra Leone	40	0,28%
Africa	 Nigeria		0,21%
Africa	Guinea	28	0,20%
Africa	Morocco	25	0,18%
Africa	Sudan	23	0,16%
Africa	Congo	22	0,16%
Europe	 Armenia	19	0,13%
Asia	China	19	0,13%
Asia	Russia	18	0,13%



Registered Third-country nationals or stateless persons

Data per Nationality

Africa	Ethiopia	17	0,12%
Asia	Kuwait	17	i — - — - — - i
Africa	 Algeria	16	0,11%
¦Asia			0,11%
Europe	Ukraine		0,10%
Africa	Mali	11	0,08%
Europe	Moldova	11	0,08%
Africa	Uganda		i — i
¦Asia	Indonesia	10	0,03%
Africa	South Sudan		
S. America		9	0,06%
			0,06%
Asia	Myanmar		0,05%
Africa	Togo	7	r — - — - — - — 1
Africa	Tunisia		<u>-</u>
Africa	Cote d'Ivoire	6	0,04%
Africa	Gambia	6	0,04%
Asia 	Philippines	6	0,04%
Stateless	Stateless	6	0,04%
S. America	Colombia	5	0,04%
C. America	El Salvador	5	0,04%
Europe	Kosovo	5	0,04%
Asia	Lebanon	5	0,04%
Asia	Tajikistan	5	0,04%
Africa	Ghana	4	0,03%
Africa	Zambia	4	0,03%
 Africa -	 Niger	3	0,02%
Africa	Benin	2	0,01%
Africa	Gabon	2	0,01%
Africa	Kenya	2	0,01%
Africa	Mauritania	2	



Registered Third-country nationals or stateless persons

Data per Nationality

,	,		
Africa	Angola	 1	0,01%
Europe	Azerbaijan	1	0,01%
S. America	Brazil	1	0,01%
Africa	Burkina Faso	1	0,01%
Africa	Central African Republic (CAR)	1	0,01%
Asia	Jordan	1	0,01%
Africa	Libya	1	0,01%
Europe	Montenegro	1	0,01%
S. America	Peru	 1	0,01%
Africa	Senegal	1	0,01%
Asia	Uzbekistan	1	0,01%
Total		14.085	



Registered Third-country nationals or stateless persons

Data per Nationality





Registered Third-country nationals or stateless persons

Data per Nationality

2023

Editing - Processing:

LEKKAKOS Thomas_Statistical Representative_RICs & MPRICs Directorate / Reception and Identification Service GKEKA Antonia_Dep. Statistical Representative_Support Directorate / Reception and Identification Service

Source:

Sub-System FIRST RECEPTION (POL) + Unified First Reception and Asylum Information System

- (i). It should be noted that in the processing, analysis and recording of the data (of all diagrams) the movements to the mainland have not been taken into account.
- (ii). The defragmentation and generally the processing concerns a file extracted from the Unified First Reception and Asylum Information System on 14/02/2024.